

#### DATA SHEFT

# I/O cable JST 7-pin without screw lock to open ends, 0.4 m for Alvium USB cameras

Product code 12319

V1.0.0 2019-May-29



### NOTICE

#### Malfunctions and short circuits by damaged cables and connectors


Provide sufficient strain relief for all cable connections.

## To be used with additional EMC protective housing

12319 JST I/O cables have no shielding and are designed to be used with bare board or open housing Alvium cameras. The customer is responsible for an EMC compliant design. For applications without an additional EMC protective housing, please use shielded JST I/O cables with screw lock.

See https://www.alliedvision.com/en/products/accessories.html.

## Cable dimensions

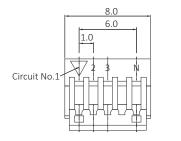


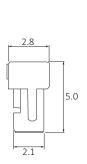
Connector 1: JST SHR-07V-S

Cable Note: Unit in technical drawings is [mm].

Connector 2: Open ends

## **Connector 1 details**





## Connector 2 wiring table

Pin	Color
1	Blue
2	Blue
3	Blue
4	Blue
5	Blue
6	Blue
7	Blue

## **Specifications**

Feature	Specification
Length	0.4 m ± 7 mm
Cable diameter	7 × AWG28
Static bending radius	≥ 53 mm
Dynamic bending radius	≥ 79.5 mm
Operating and storage temperature range	-20 °C to +70 °C
Regulations	2011/65/EU, incl. amendment 2015/863/EU (RoHS), China RoHS, REACH

Allied Vision Technologies GmbH, Taschenweg 2a, D-07646 Stadtroda, Germany info@alliedvision.com, https://www.alliedvision.com